
Analysis of timber production and trade data in Central & Eastern Europe



Timber Regulation Enforcement Exchange: Vienna

Sep 16, 2015



Brief note on data sources

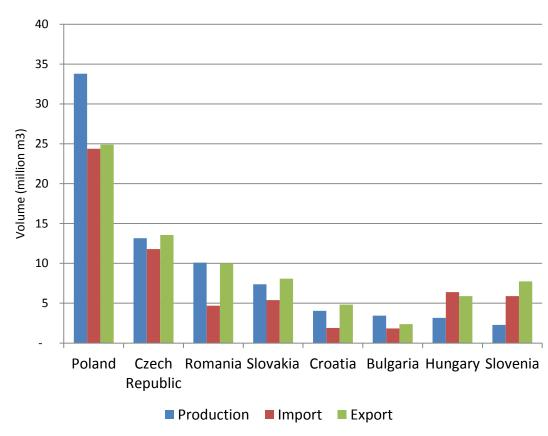


- FAO
 - EU forest production data
- Eurostat:
 - Main source for this analysis, focused on:
 - Bulgaria, Croatia, Czech Rep., Hungary, Poland, Romania Slovakia, Slovenia
 - Includes data for most relevant trade partners but does not include <u>Russia</u>
- Other data from UNComtrade and US ITC

Overview: Production, imports, and exports of forest products, 2013



- Poland is the top producer, importer, and exporter in the region.
- Czech Republic and Romania also have significant timber and pulp & paper sectors. After Poland they are the two biggest EE suppliers across the EU-28.



*Import/export data includes most but not all regions (e.g. imports do not include Russia).

Forest Production in EU-28 in 2014

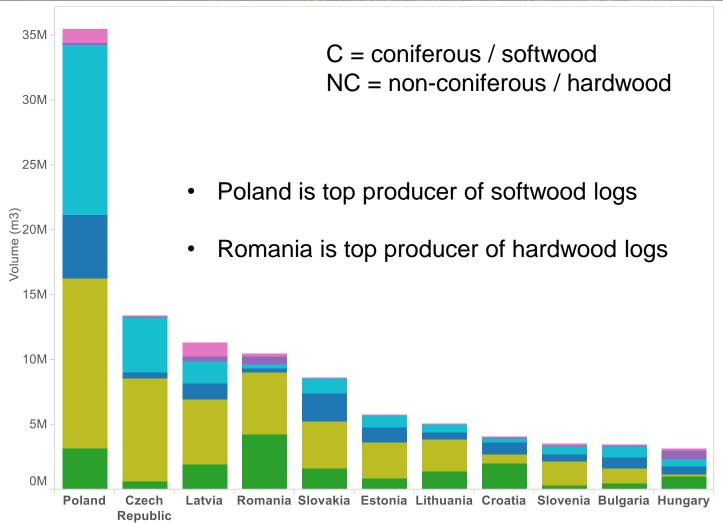


Sweden	64,200,000
Finland	49,201,623
Germany	43,242,535
Poland	35,425,000
France	25,832,279
Czech Republic	13,365,000
Spain	12,322,568
Austria	12,029,720
Latvia	11,298,195
Romania	10,484,285
Portugal	10,042,434
United Kingdom	9,361,042
Slovakia	8,607,917
Estonia	5,769,000
Lithuania	5,035,000
Belgium	4,235,240
Croatia	4,037,000
Slovenia	3,510,671
Bulgaria	3,452,860
Hungary	3,168,729



Forest Production in 2014 by log type





- Pulpwood (NC)
- Sawlogs + Veneer Logs (C)
- Sawlogs + Veneer Logs (NC)

Imports into C. & E. Europe

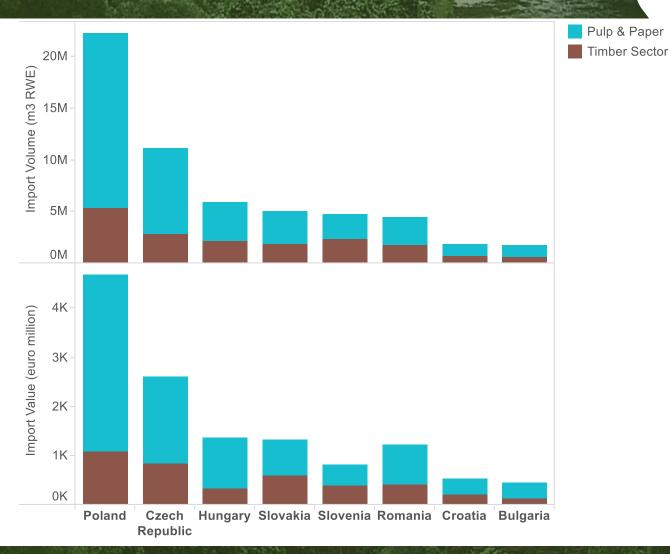




- Which countries are the major importers in the region?
- What products are being imported?
- Where are they being sourced from?

Timber vs. pulp & paper imports, 2013





Timber sector imports by product, by volume, 2014



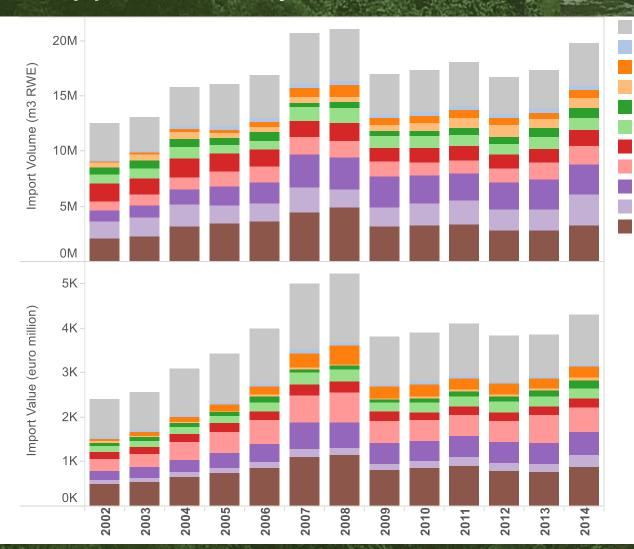
			Czech					
	Bulgaria	Croatia	Republic	Hungary	Poland	Romania	Slovakia	Slovenia
Sawn wood	52	506	1,052	876	1,423	135	422	1,355
Particleboard	114	151	466	512	2,057	141	365	199
Timber sector Logs	28	8	525	211	861	845	496	160
Fiber board	113	75	251	210	756	412	211	85
Wood Furniture	66	167	429	163	519	172	184	111
Plywood	106	33	144	134	512	147	120	63
Joinery	35	43	141	119	181	151	97	47
Mouldings	5	19	80	47	106	28	120	17
Veneer	61	9	30	108	87	50	33	18

Import Volume (thous ..

5 2,057

Timber imports to C. & E. Europe* by supplier country





*Combined import data for Bulgaria, Croatia, Czech Rep., Hungary, Poland, Romania, Slovakia, Slovenia

Other

Croatia East Asia

Belarus

Romania

Slovakia

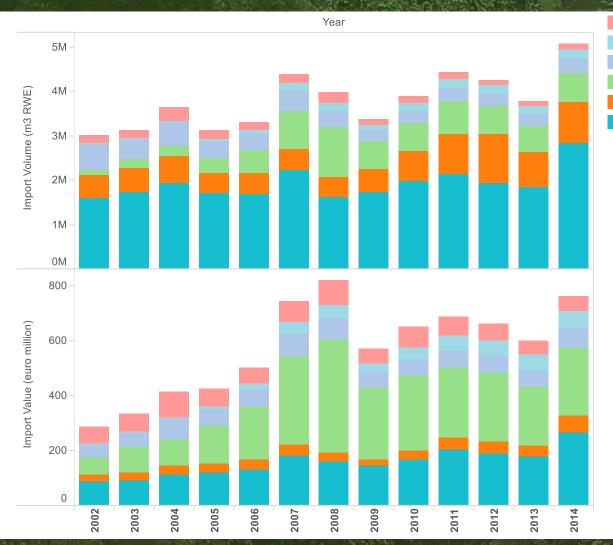
Poland Austria

Ukraine Germany

Czech Republic

Non-EU timber imports to C. & E. Europe* by supplier country





*Combined import data for Bulgaria, Croatia, Czech Rep., Hungary, Poland, Romania, Slovakia, Slovenia

Serbia

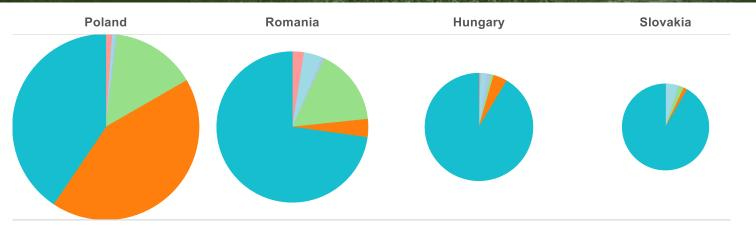
East Asia

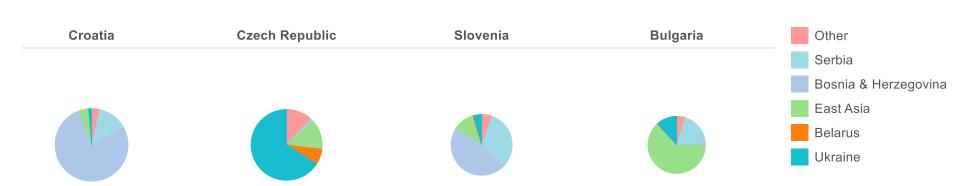
Belarus Ukraine

Bosnia & Herzegovina

Non-EU timber imports by supplier country, 2014







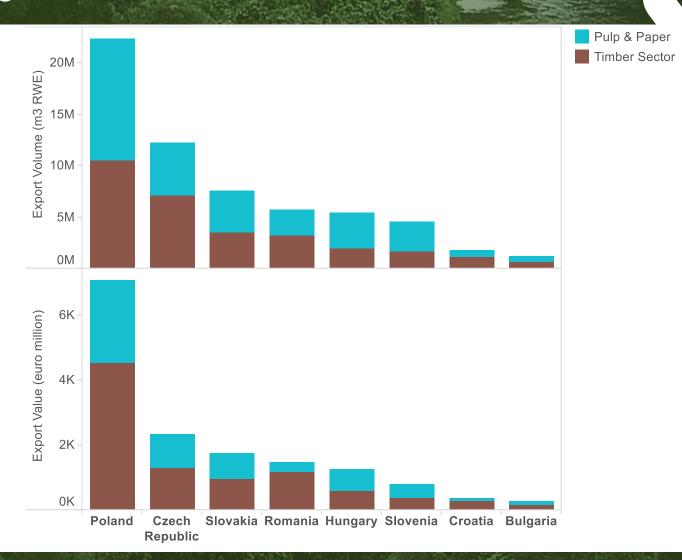
Exports from C. & E. Europe





- What forest products are being exported from this region?
- Which countries are the main exporters?
- Where are these products going?

Timber vs. pulp & paper exports to EU-28, 2013



Timber exports by product by volume



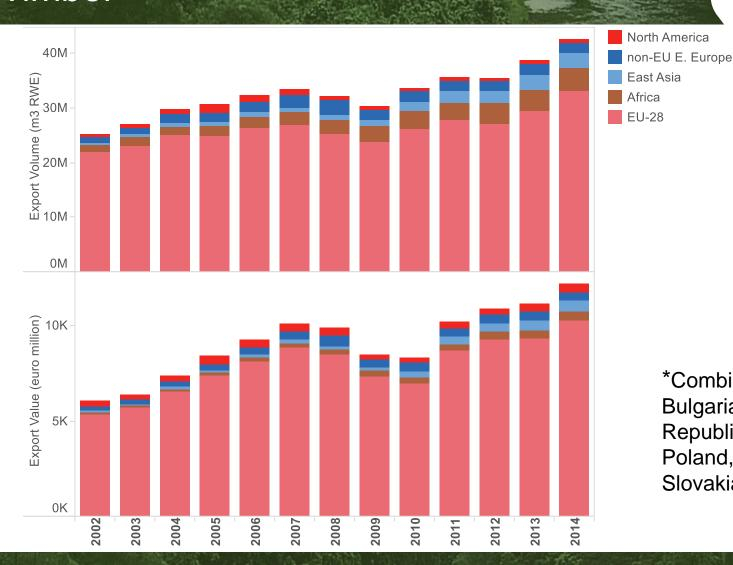
	Bulgaria	Croatia	Czech Republic	Hungary	Poland	Romania	Slovakia	Slovenia
Timber sector Logs	69	324	2,355	582	1,829	35	1,234	1,461
Wood Furniture	90	88	469	192	4,660	898	573	141
Sawn wood	183	817	2,405	396	1,125	472	1,226	318
Particleboard	200	61	1,686	329	613	1,196	255	72
Fiber board	84	3	100	266	1,509	242	19	177
Joinery	20	55	376	154	1,060	98	214	60
Plywood	50	5	273	132	386	214	169	93
Mouldings	10	57	88	19	515	19	22	7
Veneer	9	29	39	54	35	132	13	30

Exp Vol (thous m3)



Top destinations for C. & E. European Timber

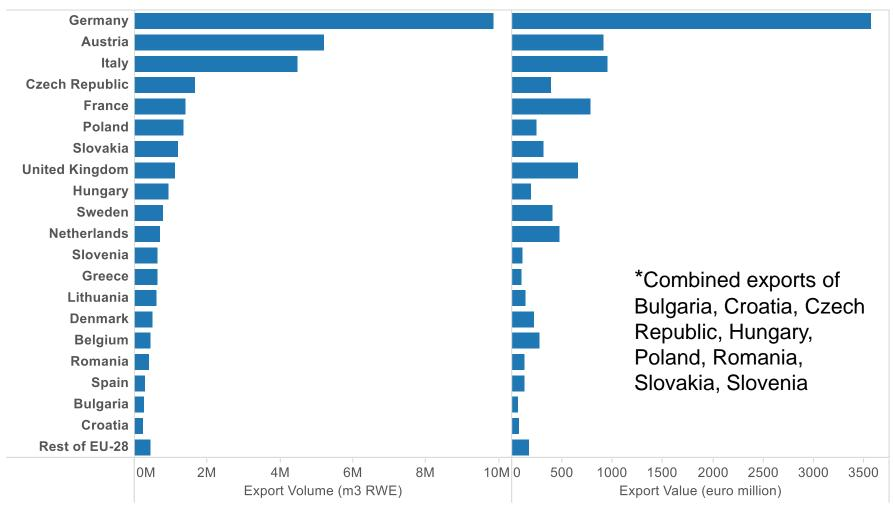




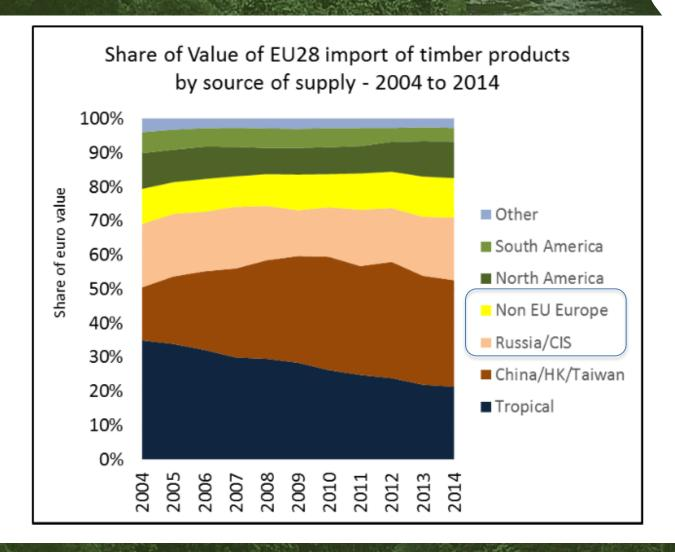
*Combined exports of Bulgaria, Croatia, Czech Republic, Hungary, Poland, Romania, Slovakia, Slovenia

Top destinations for C. & E. Europe* Timber within EU-28 in 2014





EU-28 timber product imports from Non-EU Europe and Russia/CIS



Furniture sector in C. & E. Europe



- Furniture production in EU Eastern Europe has grown considerably in the last decade.
- Production growth has been particularly rapid in Poland, Romania,
 Lithuania, and Slovakia (Czech Rep. is also an important producer)
- Production is primarily export-oriented

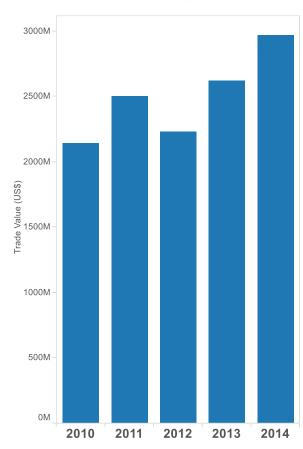


Poland's Furniture Sector



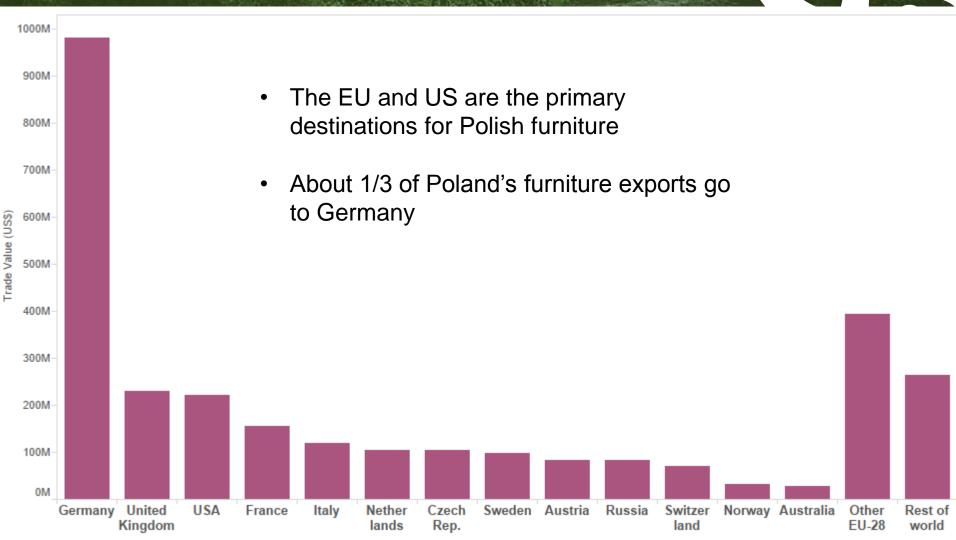
- Poland is the leading furniture exporter in E. Europe
- In 2012, it was the world's 7th largest manufacturer (up from 12th in 2002)
- And 4th largest exporter (up from 5th in 2002) after China, Germany and Italy

Poland's global furniture exports, by value



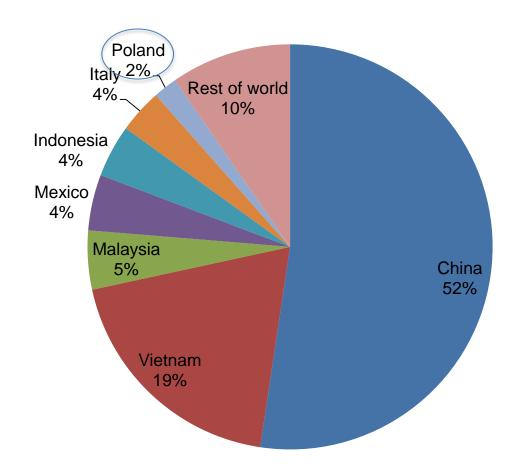
Poland's global wood furniture exports by destination (2014)





US wood furniture imports by value: 2014





Romania's Furniture Sector



- Romania is the 2nd largest furniture producer in the region, after Poland
 - However, production in 2012 was only ¼ that of Poland
- Furniture production in Romania expanded at an annual average rate of 6.3% between 2002-2012
- Exports account for 88% of production and have driven this rapid growth
- Top export destinations are in EU (France, Germany, Italy, Netherlands, UK, Austria). Also exports to US.

